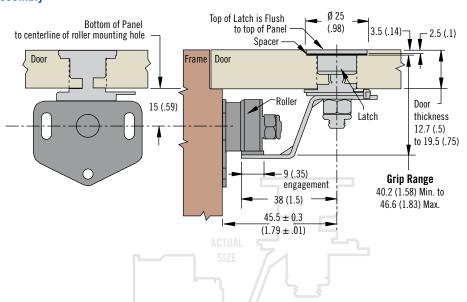
E5 T-Roller Cam Latch · Flush · Key Turn

Assembly



Panel Preparation

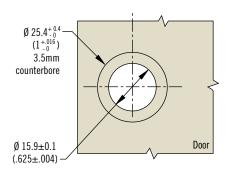


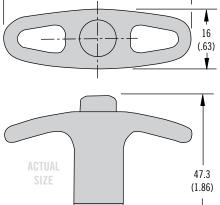
T-handle Key

Drill size to accommodate hardware used Screws not supplied, recommended M4 or No. 8

Frame

 $\frac{35.8 \pm 0.4}{(1.41 \pm .018)}$





50

(1.97)

Operation

Push T- handle button and insert into housing. Release button and slightly rotate the T-handle until it is secured into housing.

00



- Removable handle design helps control access
- Flush exterior suitable for floor latch applications
- Premium finish and corrosion resistance

Material and Finish Latch and Roller

Shaft body: 316 grade stainless steel polished

Keeper roller and Spacer: Nylon black Cam, Mounting plate, Guide ring: 304 Stainless steel polished

Screw, Roller support and Nuts: 304 Stainless steel passivated



T-handle Key

T-handle housing: 304 Stainless steel electropolished Spring, Weld cover and Bearing: 304 Stainless steel

Part Number

Latch assembly: E5-70-1627-701 T-handle Key: E3-13-4

Performance Details

Max. static load: 160 N (36 lbs) T-handle pull-out force: 2200 N (495 lbs)



